ORDER GUIDE - SIGNATURE SERIES

SS-WHE WHITE HIGH EFFICIENCY

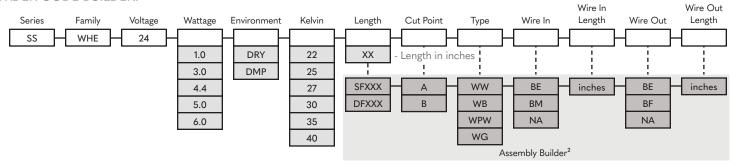








ORDER CODE BUILDER:



EXAMPLE ORDER CODE: SS-WHE-24-1.0-DRY-22-SF90-A-WW-BE-60-BE-5

Notes:

- 1. Actual values may vary +/- 10%
- 2. For continuous links consult the factory

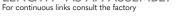
ENVIRONMENT

Wire environment will match Linear environment



IP20 IP67

LENGTH - AS AN ASSEMBLY





SFXXX



Double Fed - Length in Inches - 3 digits

WIRE IN

WIRE TYPE

WW

WB

WPW

WG

Wire environment will match Linear environment

Wire White 20AWG

Wire Black 20AWG
Wire Plenum White 18AWG

Wire Grey 18AWG

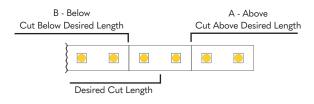




None

CUT POINT

If desired strip length is not possible, should the factory cut above or below your desired length:



WIRE OUT



IMAGE:

Nova Flex retains the right to modify the design of our products at any time as part of the company's continual product improvement program

PROJECT FIXTURE PHASE DATE

Rev: Jun.11.25.09:51 800.595.6302 novaflexled.com